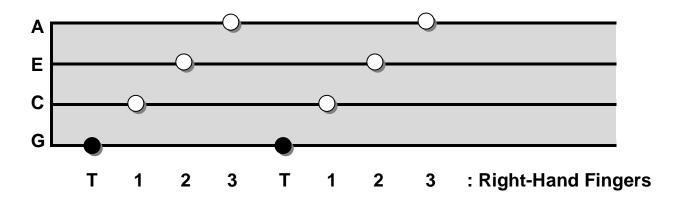
## **Picking Patterns for Ukulele**

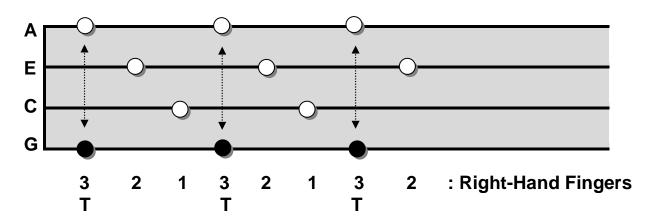
Simple Picking (using right-hand Thumb and fingers 1, 2, 3)

Count: 1234, 1234



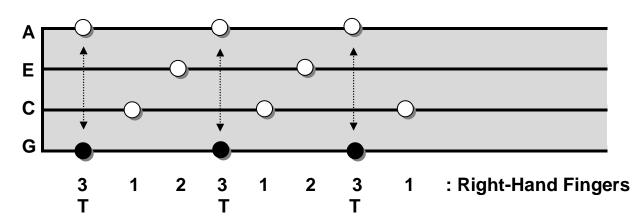
**Double Picking** (two strings picked at once)

Count: 123, 123, 12



**Double Picking (alternative)** 

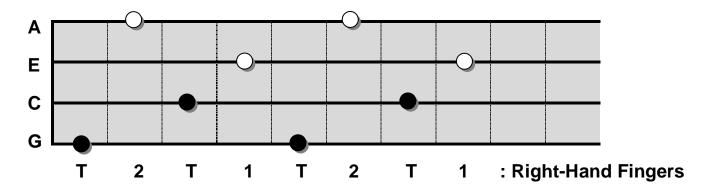
Count: 123, 123, 12



# **Travis Picking** (using alternating thumb)

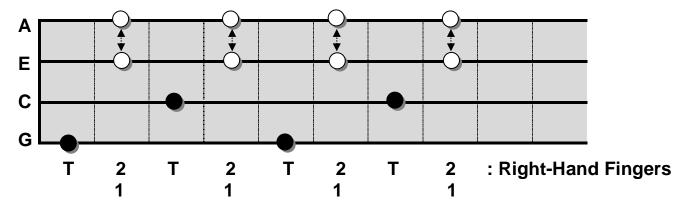
Uses right-hand Thumb and fingers 1 and 2 only (not 3)

Count: 1 & 2 & 3 & 4 & (outer strings, then inner strings ....)



<u>Travis Picking Alternative 1</u> (alternating thumb with double picking)

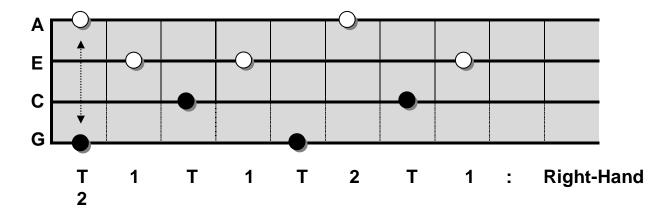
Count: 1 & 2 & 3 & 4 &



(<u>Note</u>: Instead of double-picking the A and E strings, you could strum them, up-down, with the index finger)

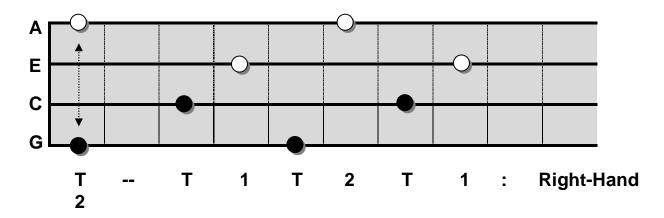
## **Travis Picking Alternative 2** (double-pick first)

Count: 1 & 2 & 3 & 4 &



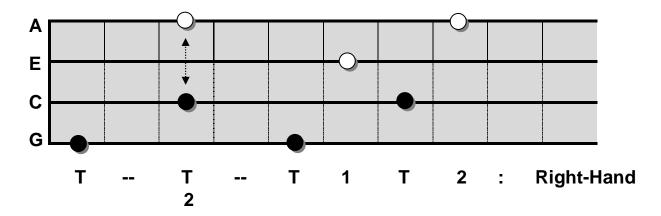
#### <u>Travis Picking Alternative 3</u> (Hold first pick for twice as long)

Count: 1 (&) 2 & 3 & 4 &



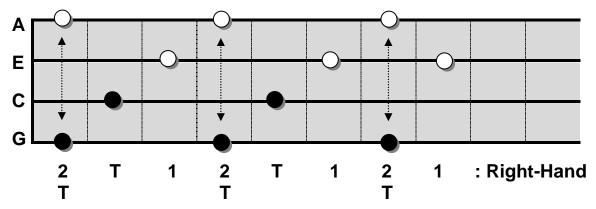
#### <u>Travis Picking Alternative 4</u> (Hold first and second picks for twice as long)

Count: 1 (&) 2 (&) 3 & 4 &



## **Travis Picking Alternative 5**

Count: 1 2 3, 1 2 3, 1 2

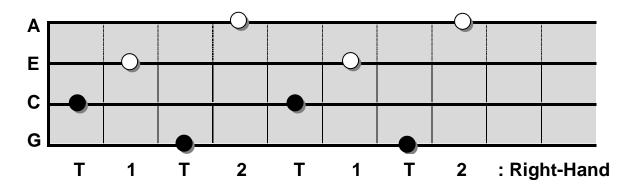


(Note: The second and third 'double-picks' could also be done as single picks)

## <u>Travis Picking Alternative 6</u> (simple variation on the first Travis)

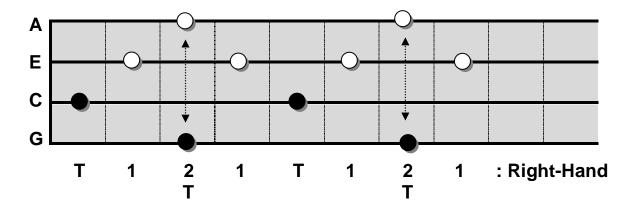
Use right-hand Thumb and fingers 1 and 2 only (not 3)

Count: 1 & 2 & 3 & 4 & (inner strings, then outer strings ....)



## **Travis Picking Alternative 7**

Count: 1 & 2 & 3 & 4 & (double-picking on 2 and 4)



**Brian Ward**